

Commercial Submittal

Modular Core Diffuser with Deep Ceiling Frame MODEL: MA-DCF

Standard Features:

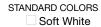
- Deep Ceiling Frame the steel Deep Ceiling Frame design prevents smudging of ceiling surface area surrounding the diffuser by projecting down from the ceiling to disperse the air along the ceiling but not directly on it
- · Concealed mount for clean design and appearance
- · Adjustable modular cores with fixed curved blades
- · Maintains horizontal airflow pattern
- · Square collar
- Rust resistant pre-coat with durable powder finish
- Soft White

Options:

Recessed screwdriver operated Opposed Blade Damper (MA-0-DCF) 2" ADC compliant round collar with bead for ease of installation - available in square sizes only

T-20 Tamper Proof Screws

Finishes:




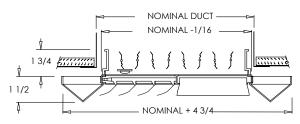
■ Driftwood Tan



Aluminum Paint

Coffee Tan Warm White





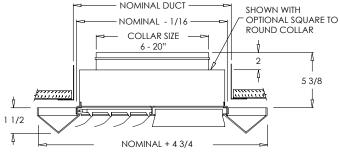
MAO-DCF

NOMINAL DUCT

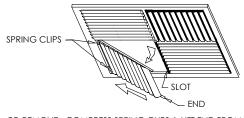
NOMINAL -1/16

NOMINAL + 4 3/4

MA-DCF



MA-DCF with Square to Round Collar (optional)



TO REMOVE - COMPRESS SPRING CLIPS & LIFT END FROM SLOT



Additional Information:

Submittal Notes

Project / Location:	
Engineer:	
Architect:	
Contractor:	

1 1/2